

Order form

PUMA 20 PRO

RETAIL 2013



handicare

T: +44 (0)8450 745 945

F: +44 (0)8450 745 946

mobilityorders@handicare.co.uk

www.handicare.co.uk

Valid from	1/1/2013	Version	1.0
Dealer	Date		
Reference No.			
Delivery address	Quantity		
	PRICE LIST ID	0227	

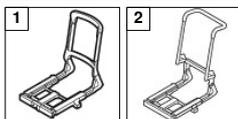
Standard configuration exclusive VAT £ 3,699.00

- Sedeo Pro Seat Frame
- Anthracite grey metallic chassis colour
- 250 x 200 air castor wheels
- 13" air drive wheels
- Aluminium / steel rim
- Grey tyres
- 40.5cm seat height (exc cushion)
- Rear wheel drive
- Speed 6 km/h / 4 mp/h
- Puma 20 Motor
- Air castors and drive wheels
- Comfort suspension
- Shark drive only controller, on right
- Fixed controller bracket
- 46cm width padded seat cushion, with removable incontinence cover
- 46cm width padded backrest, with removable incontinence cover
- Folding backrest
- Sedeo Original standard legrests, with calfstrap
- Removable armrests, with quick lock, 40cm pads
- Synthetic side supports
- Lap strap
- 50Ah AGM batteries
- 8Ah charger

The standard configuration below is indicated with 'basic'. If an alternative option is required please mark clearly by ticking the associated box.

THE Y-NUMBERS WHICH ARE MENTIONED BEHIND THE OPTIONS, ARE NOT ARTICLE NUMBERS. ALWAYS USE THE Y-NUMBERS IN COMBINATION WITH THE UNIT-ID NUMBER MENTIONED ABOVE.

BASE FRAME



	Option	Excl.
SEDEO PRO SEAT FRAME		
<input type="checkbox"/> 1	Sedeo Pro seat frame	Basic
<input type="checkbox"/> 2	Backrest frame for third-party backrests, frame only, no backrest cushion will be supplied	235
<input type="checkbox"/>	Anthracite grey metallic chassis colour	Basic
<input type="checkbox"/>	Platinum white metallic chassis colour	50
<input type="checkbox"/>	250 x 200 indoor / outdoor castor wheel (only i.c.w. 13" indoor/outdoor drive wheels)	Basic
<input type="checkbox"/>	9" indoor/outdoor castor wheels (only i.c.w. 13" indoor/outdoor drive wheels)	40
<input type="checkbox"/>	10" outdoor/indoor castor wheels (only i.c.w. 14" outdoor/indoor drive wheels)	50
<input type="checkbox"/>	13" indoor/outdoor drive wheels	Basic
<input type="checkbox"/>	14" outdoor/indoor drive wheels	70



The product picture shown may deviate from the standard configuration.



7176/19 crash tested.
Final configuration may differ from tested configuration.

CLASS 2

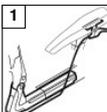
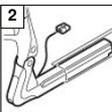
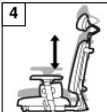
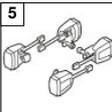
P.O.R. = Price on request, D.O.R. = Delivery time on request

Prices in UK Pounds excluding VAT. This price list will replace all previous price list versions. We reserve the right to change (price) modifications and incorrections.

BASE FRAME , CONTINUATION

		Option	Excl.
		<input type="checkbox"/> Aluminum/Steel rim	Y01288 Basic
		<input type="checkbox"/> Grey tyres	Y01370 Basic
SEAT HEIGHT EXCL. STANDARD CUSHION USER WEIGHT INCL.			
Seat height i.c.w. 13" drive wheels			
		<input type="checkbox"/> 40,5 cm / 15.9", seat angle 0°	Y01291 Basic
		<input type="checkbox"/> 43 cm / 16.9", seat angle 0°	Y01292 0
		<input type="checkbox"/> 45,5 cm / 17.9", seat angle 0°	Y01293 0
		<input type="checkbox"/> 48 cm / 18.9", seat angle 0°	Y01294 0
		<input type="checkbox"/> 50,5 cm / 19.9", seat angle 0°	Y01295 0
Seat height i.c.w. 14" drive wheels			
		<input type="checkbox"/> 41,5 cm / 16.3", seat angle 0°	Y01322 0
		<input type="checkbox"/> 44 cm / 17.3", seat angle 0°	Y01323 0
		<input type="checkbox"/> 46,5 cm / 18.3", seat angle 0°	Y01324 0
		<input type="checkbox"/> 49 cm / 19.3", seat angle 0°	Y01325 0
		<input type="checkbox"/> 51,5 cm / 20.3", seat angle 0°	Y01326 0
		<input type="checkbox"/> 3 Front wheel drive	Y00105 0
		<input type="checkbox"/> 4 Rear wheel drive	Y00106 Basic
		<input type="checkbox"/> Speed 6 km/h / 4 mph	Y00211 Basic
		<input type="checkbox"/> Speed 10 km/h / 6 mph, choose also lights, mirror on joystick side and relevant controller upgrade	Y00215 350
		<input type="checkbox"/> Puma 20 motor	Y01296 Basic
		<input type="checkbox"/> Castors air	Y00097 Basic
		<input type="checkbox"/> Castors puncture proof with solid inner tube	Y00098 60
		<input type="checkbox"/> Drive wheels air	Y00107 Basic
		<input type="checkbox"/> Drive wheels puncture proof with solid inner tube	Y00108 80
		<input type="checkbox"/> Comfort suspension	Y01302 Basic

ADJUSTMENTS & LIGHTING

		Option	Excl.
		<input type="checkbox"/> 1 Manually reclining backrest, operated by the user, right (not i.c.w. joystick side, only as adaptation)	Y01121 105
		<input type="checkbox"/> 1 Manually reclining backrest, operated by the user, left (not i.c.w. joystick side, only as adaptation)	Y01120 105
		<input type="checkbox"/> 2 Electrically reclining backrest	Y01128 425
		<input type="checkbox"/> 3 Electrical tilt adjustment 0 - 25°, (not i.c.w. electrical high/low adjustment)	Y00398 450
		<input type="checkbox"/> 3 Electrical tilt adjustment 0 - 45°	Y01305 725
		<input type="checkbox"/> 4 Electrical high/low adjustment 30 cm / 12"	Y00391 825
		<input type="checkbox"/> 5 LED lights and indicators (not i.c.w. removable armrests with quick-lock)	Y01129 295

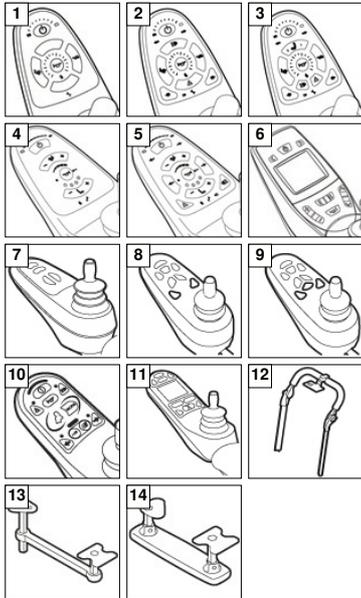
P.O.R. = Price on request, D.O.R. = Delivery time on request

Prices in UK Pounds excluding VAT. This price list will replace all previous price list versions. We reserve the right to change (price) modifications and incorrections.

CONTROLLERS

Option

Excl.



Shark drive only: no lighting or electrical adjustments possible
 Shark lights: lighting, no electrical adjustments possible
 Shark seats & lights: lighting and two electrical adjustments possible
 DX2 REM 421: four electrical adjustments possible
 DX2 REM 420: lighting and four electrical adjustments possible
 DX2 REM 550: lighting and five electrical adjustments possible, push button compatible
 VR2: no lighting and electrical adjustments possible
 VR2 lights: lighting, no electrical adjustments possible
 VR2 seats & lights: lighting and two electrical adjustments possible
 R-net entry level: lighting and five electrical adjustments possible
 R-net: LCD screen, lighting and five electrical adjustments possible
 DYNAMIC CONTROLLERS

		Y00228	Basic
<input type="checkbox"/>	1 Shark drive only ,right		
<input type="checkbox"/>	1 Shark drive only ,left	Y00227	0
<input type="checkbox"/>	2 Shark lights ,right	Y00230	115
<input type="checkbox"/>	2 Shark lights ,left	Y00229	115
<input type="checkbox"/>	3 Shark seat & lights ,right	Y00232	170
<input type="checkbox"/>	3 Shark seat & lights ,left	Y00231	170
<input type="checkbox"/>	4 DX2 REM 421, right	Y01312	200
<input type="checkbox"/>	4 DX2 REM 421, left	Y01313	200
<input type="checkbox"/>	5 DX2 REM 420, right	Y01310	245
<input type="checkbox"/>	5 DX2 REM 420, left	Y01311	245
<input type="checkbox"/>	6 DX2 REM 550 full colour display, right	Y01314	310
<input type="checkbox"/>	6 DX2 REM 550 full colour display, left	Y01315	310
PGDT CONTROLLERS			
<input type="checkbox"/>	7 VR2 drive only ,right	Y00255	0
<input type="checkbox"/>	7 VR2 drive only ,left	Y00254	0
<input type="checkbox"/>	8 VR2 lights ,right	Y00257	115
<input type="checkbox"/>	8 VR2 lights ,left	Y00256	115
<input type="checkbox"/>	9 VR2 seats & lights ,right	Y00259	170
<input type="checkbox"/>	9 VR2 seats & lights ,left	Y00258	170
<input type="checkbox"/>	10 R-net entry level, right	Y01317	245
<input type="checkbox"/>	10 R-net entry level, left	Y01318	245
<input type="checkbox"/>	11 R-net LCD ,right	Y00261	310
<input type="checkbox"/>	11 R-net LCD ,left	Y00260	310
<input type="checkbox"/>	12 Attendant control on push bar, additional ,choose also controller (not i.c.w. shark drive only and VR2 drive only) ,right	Y01132	420
<input type="checkbox"/>	12 Attendant control on push bar, additional ,choose also controller (not i.c.w. shark drive only and VR2 drive only) ,left	Y01489	420
<input type="checkbox"/>	13 Fixed controller bracket	Y01130	Basic
<input type="checkbox"/>	14 Swing away controller bracket	Y01131	80

SEAT CUSHIONS

Option

Excl.

	COMFORT SEAT CUSHION WIDTH (SW) X DEPTH (SD)		
<input type="checkbox"/>	42 x 50 cm / 16.5 x 19.7"(SW 40 - 42 cm / 15.7 - 16.5", SD 44 - 52 cm / 16.9 - 20.5")	Y01139	0
<input type="checkbox"/>	42 x 54 cm / 16.5 x 21.3" (SW 40 - 42 cm / 15.7 - 16.5", SD 47 - 56 cm / 18.5 - 22")	Y01140	105
<input type="checkbox"/>	42 x 58 cm / 16.5 x 22.8" (SW 40 - 42 cm / 15.7 - 16.5", SD 51 - 60 cm / 20.1 - 23.6")	Y01141	105
<input type="checkbox"/>	46 x 50 cm / 18.1 x 19.7"(SW 42 - 46 cm / 16.5 - 18.1", SD 44 - 52 cm / 16.9 - 20.5")	Y01142	Basic
<input type="checkbox"/>	46 x 54 cm 18.1 x 21.3" (SW 42 - 46 cm / 16.5 - 18.1", SD 47 - 56 cm / 18.5 - 22")	Y01143	105
<input type="checkbox"/>	46 x 58 cm / 18.1 x 22.8"(SW 42 - 46 cm / 16.5 - 18.1", SD 51 - 60 cm 20.1 - 23.6")	Y01144	105
<input type="checkbox"/>	50 x 50 cm 19.7 x 19.7"(SW 46 - 50 cm / 18.1-19.7", SD 44 - 52 cm / 16.9 - 20.5")	Y01145	0
<input type="checkbox"/>	50 x 54 cm / 19.7 x 21.3" (SW 46 - 50 cm / 18.1 - 19.7", SD 47 - 56 cm / 18.5 - 22")	Y01146	105
<input type="checkbox"/>	50 x 58 cm / 19.7 x 22.8" (SW 46 - 50 cm / 18.1 - 19.7", SD 51 - 60 cm / 20.1 - 23.6")	Y01147	105
<input type="checkbox"/>	54 x 50 cm / 21.3 x 19.7" (SW 50 - 54 cm / 19.7 - 21.3", SD 44 - 52 cm / 16.9 - 20.5")	Y01148	105
<input type="checkbox"/>	54 x 54 cm / 21.3 x 21.3" (SW 50 - 54 cm / 19.7 - 21.3", SD 47 - 56 cm / 18.5 - 22")	Y01149	105
<input type="checkbox"/>	54 x 58 cm / 21.3 x 22.8" (SW 50 - 54 cm / 19.7 - 21.3", SD 51 - 60 cm / 20.1 - 23.6")	Y01150	105

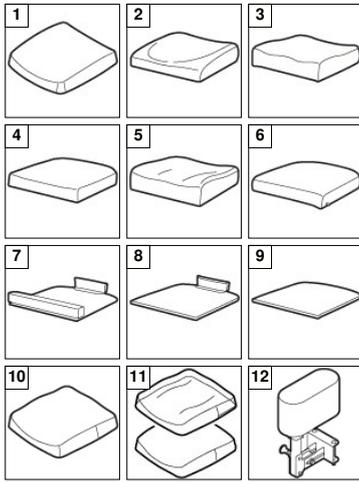
P.O.R. = Price on request, D.O.R. = Delivery time on request

Prices in UK Pounds excluding VAT. This price list will replace all previous price list versions. We reserve the right to change (price) modifications and incorrections.

SEAT CUSHIONS , CONTINUATION

Option

Excl.

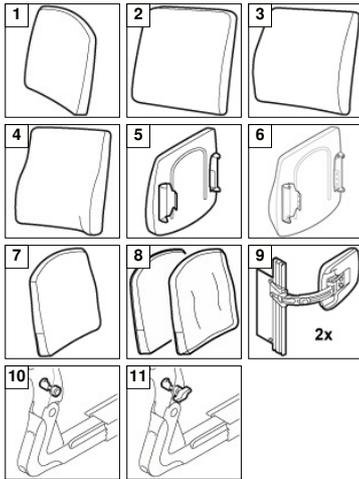


CHOOSE ALSO SEAT CUSHION COVER			
<input type="checkbox"/>	1 Padded seat, 7 cm / 2.8" thick	Y01152	Basic
<input type="checkbox"/>	2 Memory foam seat, 7 cm / 2.8" thick	Y01153	150
<input type="checkbox"/>	3 Support seat, 9 cm / 3.5" thick	Y01154	170
<input type="checkbox"/>	4 Balance seat, 9 cm / 3.5" thick	Y01156	190
<input type="checkbox"/>	5 Fluid seat, 10 cm / 3.9" thick (not i.c.w. SW54, SD54 & SD58)	Y01157	220
<input type="checkbox"/>	6 Air seat, 10 cm / 3.9" thick (not i.c.w. SW54, SD54 & SD58)	Y01158	295
<input type="checkbox"/>	7 Pan seat with depth adjustable lip	Y01159	40
<input type="checkbox"/>	8 Board seat with rear pan	Y01160	25
<input type="checkbox"/>	9 Board seat	Y01161	0
<input type="checkbox"/>	Adaptive or other seat, choose desired deviations with adaptations	Y01162	0
<input type="checkbox"/>	10 Removable incontinence cover	Y01164	Basic
<input type="checkbox"/>	11 Removable comfort cover	Y01165	40
<input type="checkbox"/>	12 Abduction support (not i.c.w. central legrest)	Y01166	125

BACKRESTS

Option

Excl.

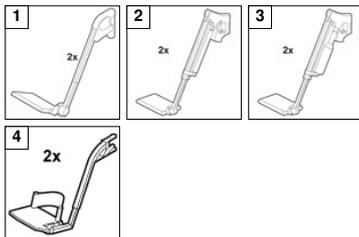


COMFORT BACKREST CUSHION WIDTH (BW) X HEIGHT (BH)			
(not i.c.w. third party backrest)			
<input type="checkbox"/>	42 x 50 cm / 16.5 x 19.7" (BW 40 - 42 cm / 15.7 - 16.5", BH 50 - 58 cm / 19.7 - 22.8")	Y01173	0
<input type="checkbox"/>	42 x 56 cm / 16.5 x 22" (BW 40 - 42 cm / 15.7 - 16.5", BH 56 - 64 cm / 22 - 25.2")	Y01174	105
<input type="checkbox"/>	46 x 50 cm / 18.1 x 19.7" (BW 42 - 46 cm / 16.5 - 18.1", BH 50 - 58 cm / 19.7 - 22.8")	Y01176	Basic
<input type="checkbox"/>	46 x 56 cm / 18.1 x 22" (BW 42 - 46 cm / 16.5 - 18.1", BH 56 - 64 cm / 22 - 25.2")	Y01177	105
<input type="checkbox"/>	50 x 50 cm / 19.7 x 19.7" (BW 46 - 50 cm / 18.1 - 19.7", BH 50 - 58 cm / 19.7 - 22.8")	Y01179	0
<input type="checkbox"/>	50 x 56 cm / 19.7 x 22" (BW 46 - 50 cm / 18.1 - 19.7", BH 56 - 64 cm / 22 - 25.2")	Y01180	105
<input type="checkbox"/>	54 x 50 cm / 21.3 - 19.7" (BW 50 - 54 cm / 19.7 - 21.3", BH 50 - 58 cm / 19.7 - 22.8")	Y01182	105
<input type="checkbox"/>	54 x 56 cm / 21.3 - 22" (BW 50 - 54 cm / 19.7 - 21.3", BH 56 - 64 cm / 22 - 25.2")	Y01183	105
CHOOSE ALSO BACKREST CUSHION COVER			
(not i.c.w. third party backrest)			
<input type="checkbox"/>	1 Padded backrest	Y01185	Basic
<input type="checkbox"/>	2 Backrest with lumbar support	Y01181	150
<input type="checkbox"/>	2 Backrest extra soft	Y01184	145
<input type="checkbox"/>	2 Webbed backrest	Y01186	170
<input type="checkbox"/>	3 Support backrest	Y01187	170
<input type="checkbox"/>	3 Backrest with adjustable straps passive	Y01188	210
<input type="checkbox"/>	4 Backrest with adjustable straps active	Y01189	215
<input type="checkbox"/>	5 Backrest with adjustable straps passive flexible (note: not removable) (not i.c.w. headrest socket on cushion or thoracic supports)	Y01190	265
<input type="checkbox"/>	6 Backrest with adjustable straps active flexible (note: not removable) (not i.c.w. headrest socket on cushion or thoracic supports)	Y01191	270
<input type="checkbox"/>	Adaptive or other back, choose desired deviations with adaptations	Y01264	0
<input type="checkbox"/>	7 Removable incontinence cover (not i.c.w. third party backrest frame)	Y01193	Basic
<input type="checkbox"/>	8 Removable comfort cover (not i.c.w. third party backrest frame)	Y01194	40
<input type="checkbox"/>	9 Thoracic support (not i.c.w. third party backrest frame) ,set	Y01195	295
<input type="checkbox"/>	10 Folding backrest, tool operated	Y01122	Basic
<input type="checkbox"/>	11 Folding backrest, star knob operated	Y01123	20

LEGRESTS

Option

Excl.

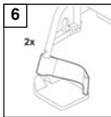
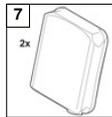


LEGRESTS SET			
<input type="checkbox"/>	1 Sedeo Original standard legrests	Y01198	Basic
<input type="checkbox"/>	2 Sedeo Original manually elevating legrests (only i.c.w. option Y01204, Sedeo Original Calf Support, set)	Y01199	245
<input type="checkbox"/>	3 Sedeo Original electrically elevating legrests (only i.c.w. option Y01204, Sedeo Original Calf Support, set) (only i.c.w. DX or R-net controller)	Y01200	725
<input type="checkbox"/>	4 Standard heavy duty legrests	Y01265	265

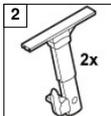
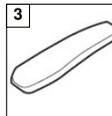
P.O.R. = Price on request, D.O.R. = Delivery time on request

Prices in UK Pounds excluding VAT. This price list will replace all previous price list versions. We reserve the right to change (price) modifications and incorrections.

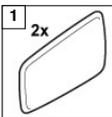
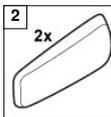
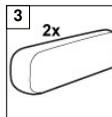
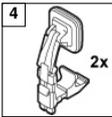
LEGRESTS , CONTINUATION

		Option	Excl.
			LEGREST ACCESSORIES (not i.c.w. heavy duty legrests)
<input type="checkbox"/>	<input type="checkbox"/>	<input type="checkbox"/>	5 Sedeo Original calf strap (only i.c.w. Sedeo Original standard legrests) Y01202 Basic
<input type="checkbox"/>	<input type="checkbox"/>	<input type="checkbox"/>	6 Sedeo Original heel straps Y01203 50
<input type="checkbox"/>	<input type="checkbox"/>	<input type="checkbox"/>	7 Sedeo Original calf support, set Y01204 80
<input type="checkbox"/>	<input type="checkbox"/>	<input type="checkbox"/>	8 Sedeo Original knee pads Y01205 50
<input type="checkbox"/>	<input type="checkbox"/>	<input type="checkbox"/>	9 Amputation support, right Y01208 130
<input type="checkbox"/>	<input type="checkbox"/>	<input type="checkbox"/>	9 Amputation support, left Y01207 130
<input type="checkbox"/>	<input type="checkbox"/>	<input type="checkbox"/>	CENTRAL LEGRESTS (not i.c.w. legrest accessories)
<input type="checkbox"/>	<input type="checkbox"/>	<input type="checkbox"/>	10 Central legrest (i.c.w. electrical adjustments choose calf support, limitations in knee angle i.c.w. RWD) Y01209 45
<input type="checkbox"/>	<input type="checkbox"/>	<input type="checkbox"/>	CENTRAL LEGREST ACCESSORIES
<input type="checkbox"/>	<input type="checkbox"/>	<input type="checkbox"/>	11 Central calf support Y01212 35

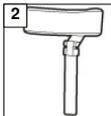
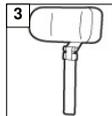
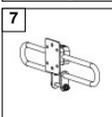
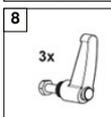
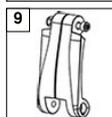
ARMRESTS

		Option	Excl.
			1 Removable armrests with quick-lock Y01216 Basic
<input type="checkbox"/>	<input type="checkbox"/>	<input type="checkbox"/>	2 Flip-up armrests Y01217 45
<input type="checkbox"/>	<input type="checkbox"/>	<input type="checkbox"/>	3 Armrest pad 30 cm / 11.8", right Y01223 0
<input type="checkbox"/>	<input type="checkbox"/>	<input type="checkbox"/>	3 Armrest pad 30 cm / 11.8", left Y01222 0
<input type="checkbox"/>	<input type="checkbox"/>	<input type="checkbox"/>	4 Armrest pad 40 cm / 15.7", right Y01221 Basic
<input type="checkbox"/>	<input type="checkbox"/>	<input type="checkbox"/>	4 Armrest pad 40 cm / 15.7", left Y01220 Basic
<input type="checkbox"/>	<input type="checkbox"/>	<input type="checkbox"/>	5 Hemiplegia armrest (not i.c.w. removable armrests) ,right Y01227 80
<input type="checkbox"/>	<input type="checkbox"/>	<input type="checkbox"/>	5 Hemiplegia armrest (not i.c.w. removable armrests) ,left Y01226 80

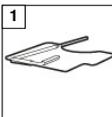
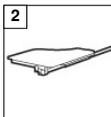
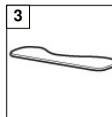
SIDE CUSHIONS

		Option	Excl.
			1 Side supports synthetic Y01230 Basic
<input type="checkbox"/>	<input type="checkbox"/>	<input type="checkbox"/>	2 Side supports PU (SW -2cm) Y01231 40
<input type="checkbox"/>	<input type="checkbox"/>	<input type="checkbox"/>	3 Padded side supports, wedge-shape (SW -8cm) (not i.c.w. flip up armrest) Y01232 165
<input type="checkbox"/>	<input type="checkbox"/>	<input type="checkbox"/>	4 Thigh supports Y01234 295
			

HEADRESTS

		Option	Excl.
			<input type="checkbox"/> 1 Headrest PU, small, choose also headrest socket Y01235 120
<input type="checkbox"/>	<input type="checkbox"/>	<input type="checkbox"/>	<input type="checkbox"/> 2 Headrest flexible, choose also headrest socket Y01236 135
<input type="checkbox"/>	<input type="checkbox"/>	<input type="checkbox"/>	<input type="checkbox"/> 3 Headrest large, choose also headrest socket Y01237 145
<input type="checkbox"/>	<input type="checkbox"/>	<input type="checkbox"/>	<input type="checkbox"/> 4 Headrest socket on cushion (not i.c.w. third party backrest frame) Y01238 35
<input type="checkbox"/>	<input type="checkbox"/>	<input type="checkbox"/>	<input type="checkbox"/> 5 Headrest socket on push bar (not i.c.w. third party backrest frame) Y01239 65
<input type="checkbox"/>	<input type="checkbox"/>	<input type="checkbox"/>	<input type="checkbox"/> 6 Headrest socket on push bar (only i.c.w. third party backrest frame) Y00333 25
<input type="checkbox"/>	<input type="checkbox"/>	<input type="checkbox"/>	<input type="checkbox"/> 7 Width adjustable headrest bracket (only i.c.w. headrest) Y01240 85
<input type="checkbox"/>	<input type="checkbox"/>	<input type="checkbox"/>	<input type="checkbox"/> 8 Headrest bracket with quick-lock Y01241 55
<input type="checkbox"/>	<input type="checkbox"/>	<input type="checkbox"/>	<input type="checkbox"/> 9 Extra headrest bracket hinge set (only i.c.w. headrest) Y01503 20
			

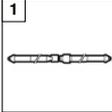
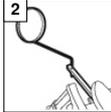
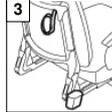
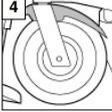
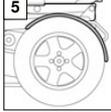
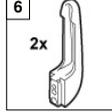
WORKTOP

		Option	Excl.
			ENTRY TUBE SIDE NOT I.C.W. REMOTE SIDE
<input type="checkbox"/>	<input type="checkbox"/>	<input type="checkbox"/>	<input type="checkbox"/> 1 Folding worktop acrylic for joystick recess on the side, abdominal recess 11 cm / 4.3", entry tube right Y01244 250
<input type="checkbox"/>	<input type="checkbox"/>	<input type="checkbox"/>	<input type="checkbox"/> 1 Folding worktop acrylic for joystick recess on the side, abdominal recess 11 cm / 4.3", entry tube left Y01243 250
<input type="checkbox"/>	<input type="checkbox"/>	<input type="checkbox"/>	<input type="checkbox"/> 2 Folding worktop half acrylic, entry tube right Y01248 240
<input type="checkbox"/>	<input type="checkbox"/>	<input type="checkbox"/>	<input type="checkbox"/> 2 Folding worktop half acrylic, entry tube left Y01247 240
<input type="checkbox"/>	<input type="checkbox"/>	<input type="checkbox"/>	WORKTOP TOGETHER WITH
<input type="checkbox"/>	<input type="checkbox"/>	<input type="checkbox"/>	<input type="checkbox"/> 3 Partial padding (not i.c.w. elbow pads) Y01252 90
<input type="checkbox"/>	<input type="checkbox"/>	<input type="checkbox"/>	<input type="checkbox"/> 4 Raised edges acrylic Y01253 100
<input type="checkbox"/>	<input type="checkbox"/>	<input type="checkbox"/>	<input type="checkbox"/> 5 Elbow pads (not i.c.w. partial padding) ,set Y01254 90

P.O.R. = Price on request, D.O.R. = Delivery time on request

Prices in UK Pounds excluding VAT. This price list will replace all previous price list versions. We reserve the right to change (price) modifications and incorrections.

ACCESSORIES

		Option	Excl.
	<input type="checkbox"/> 1 Lap strap	Y01255	Basic
	<input type="checkbox"/> 1 Lap strap longer	Y01256	70
	<input type="checkbox"/> 2 Mirror on joystick side	Y00023	30
	<input type="checkbox"/> 2 Mirror not on joystick side (not i.c.w. worktop)	Y00024	50
	<input type="checkbox"/> 3 Cane/crutch holder for 2 walking canes	Y00012	50
	<input type="checkbox"/> 4 Mudguards for castor wheels, (design based on 10" wheel), set	Y00027	70
	<input type="checkbox"/> 5 Mudguards for drive wheels, (design based on 14" wheel), set	Y00028	90
	<input type="checkbox"/> Kerb climber detachable (not i.c.w. lowest SH and not i.c.w. front wheel drive)	Y00506	175
	<input type="checkbox"/> 6 Brackets for bag on backrest frame (not i.c.w. third party backrest frame)	Y01258	20

BATTERIES & CHARGERS

		Option	Excl.
	<input type="checkbox"/> Batteries approx. 40 Ah (C20) GEL, set	Y00045	75
	<input type="checkbox"/> Batteries approx. 50 Ah (C20) AGM, set	Y01319	Basic
	<input type="checkbox"/> Batteries approx. 60 Ah (C20) GEL, set	Y00046	175
	<input type="checkbox"/> Batteries approx. 74 Ah (C20) GEL, i.c.w. 13" drive wheels lowest SH 45,5 cm / 17.9" and i.c.w 14" drive wheels lowest SH 46,5 cm / 18.3", seat angle 0°, set	Y00047	280
	<input type="checkbox"/> Charger 24V - 8A	Y00050	Basic

COMMENTS

Handicare can tailor solutions to meet your requirements. Please contact your Handicare contact person for all additional wishes that are not described above.

P.O.R. = Price on request, D.O.R. = Delivery time on request
 Prices in UK Pounds excluding VAT. This price list will replace all previous price list versions. We reserve the right to change (price) modifications and incorrections.